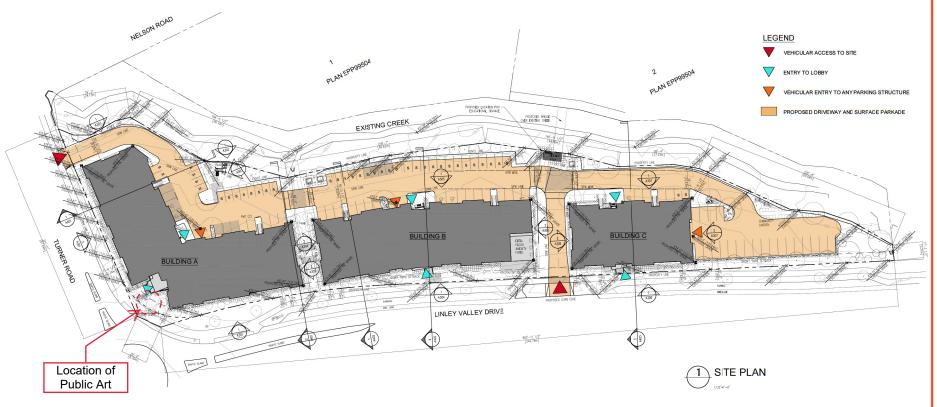
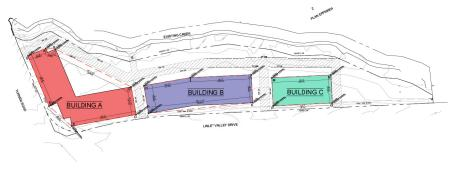
ATTACHMENT D SITE AND PARKING PLANS







BUIL	DING A								
AB	127.62	+	127.9	/	2	х	6.48	-	827.9
BC	127.9	+	129.15	/	2	×	56.4	-	7248.8
CD	129.15	+	131.2	/	2	×	18.71	-	2435.6
DE	131.2	+	132	/	2	×	43.67		5747.0
EF	132	+	131.5	/	2	×	20.12		2650.8
FG	131.5	+	127.9	/	2	x	36.27	=	4704.2
GA	127.9	+	127.62	/	2	×	12.9		1648.1
TOFAL 138.16									17907.3
AVERAGE FINISHED GRADE								129.6	

BUIL	DING B								
HI	129.3	+	129.55	/	2	х	31.35	=	4057.5
IJ	129.55	+	129.8	/	2	×	40.67	=	5273.9
JK	129.8	+	131.9	/	2	×	18.69	=	2445.6
KL	131.9	+	131.2	/	2	×	69.56	-	9150.6
LH	131.2	+	129.3	/	2	×	18.69	-	2434.4
TOTAL 178.96									23361.9
AVERAGE FINISHED GRADE									130.5

BUIL	DING C								
MN	130.4	+	129.55	/	2	х	39.75	=	5166.5
NO	129.55	+	129.4	/	2	×	18.69		2419.9
OP	129.4	+	131.9	/	2	×	39.75	=	5193.3
PM	131.9	+	130.4	/	2	×	18.69	=	2451.2
TOFAL 116.88									
AVEFAGE FINISHED GRADE									

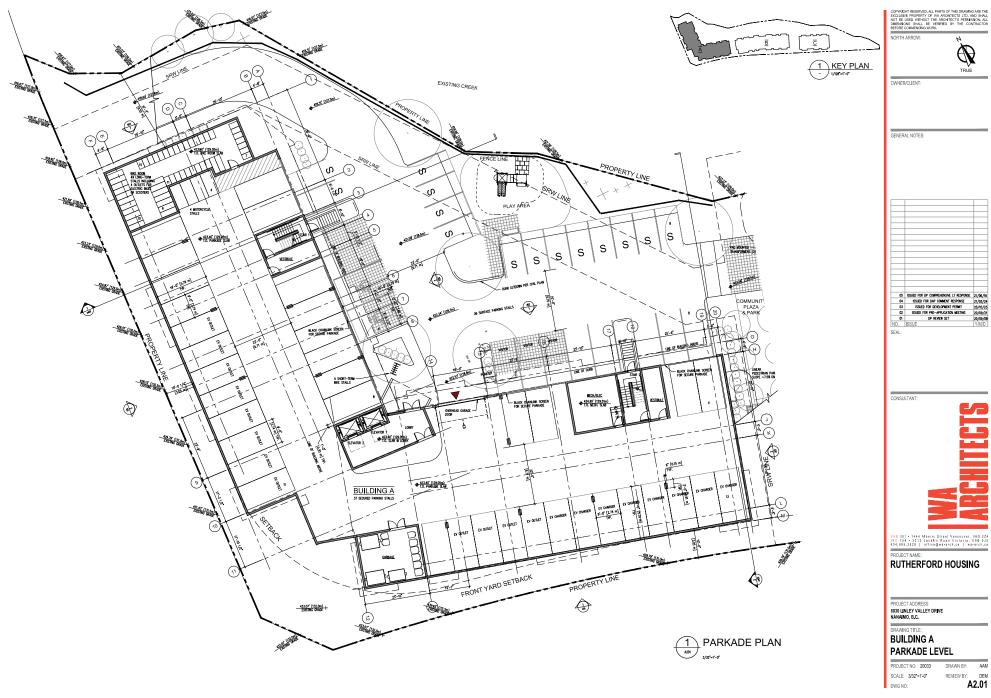
NOTE:
Off-site frontage
layout to be
determined
through detailed
design review at
Building Permit
stage.



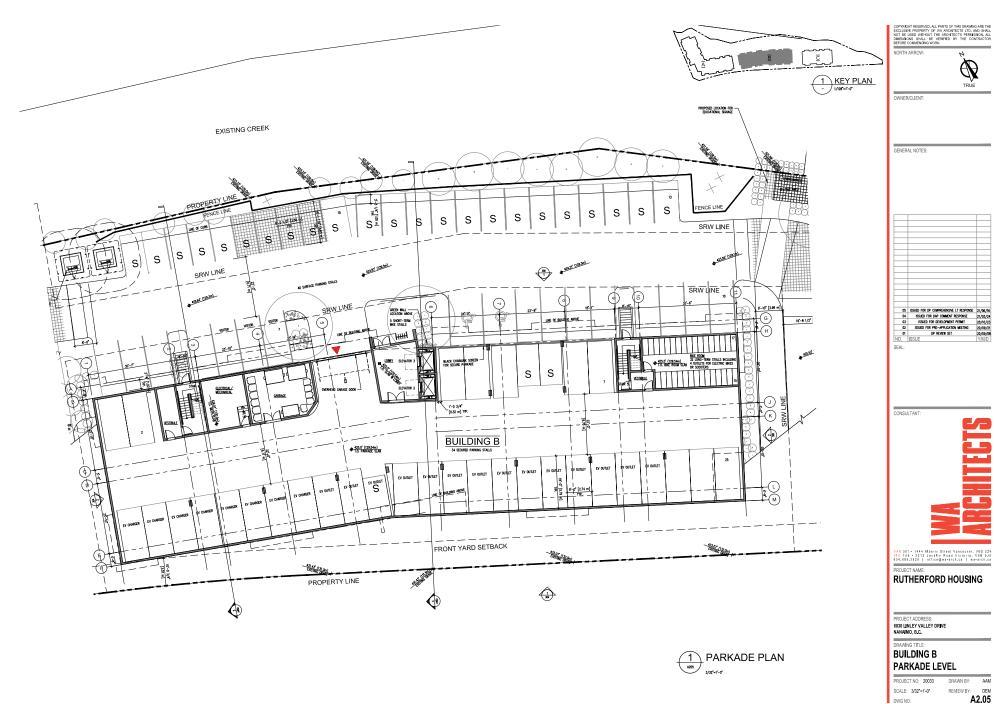
PROJECT NO: 20033

A1.01

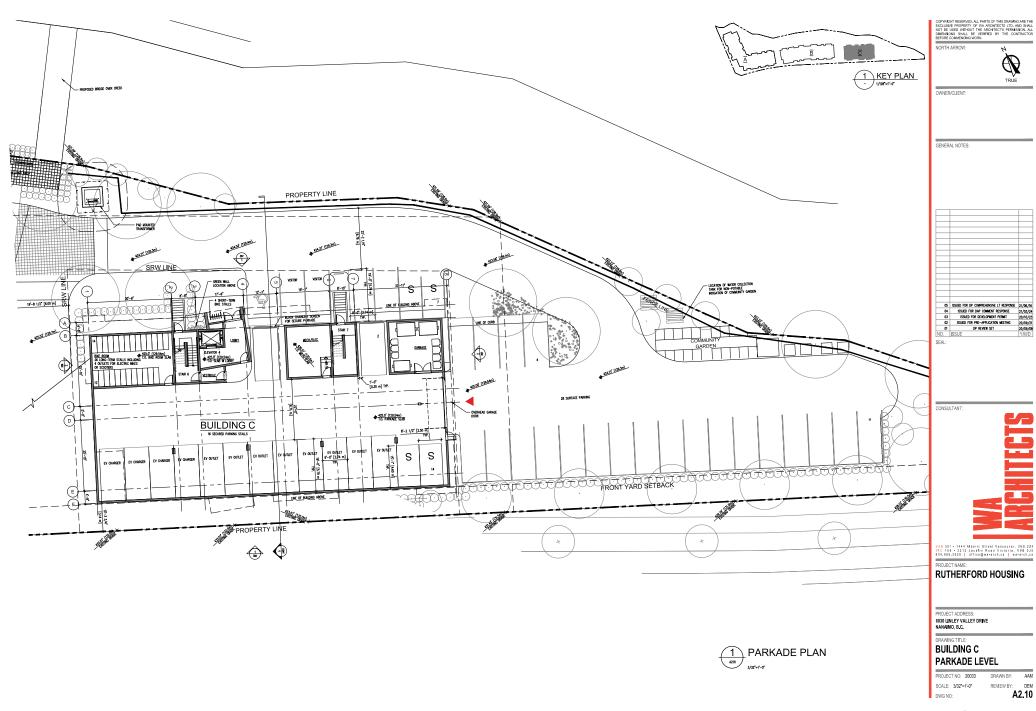
SCALE: AS NOTED



R E C E I V E D DP1210 2021-JUL-09



RECEIVED DP1210 2021-JUL-09



RECEIVED DP1210 2021-JUL-09