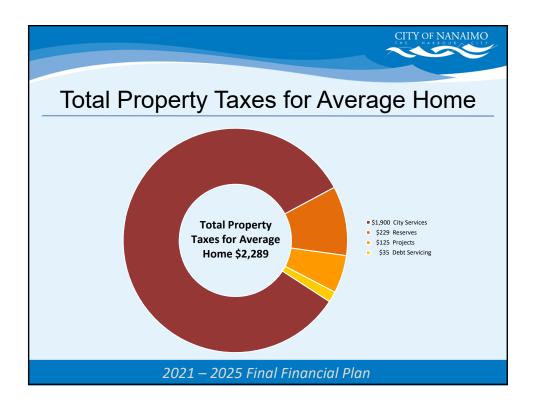
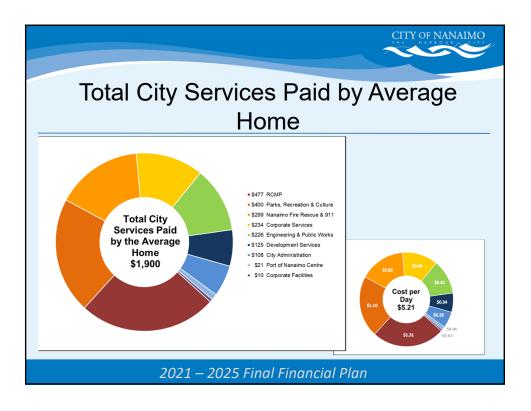



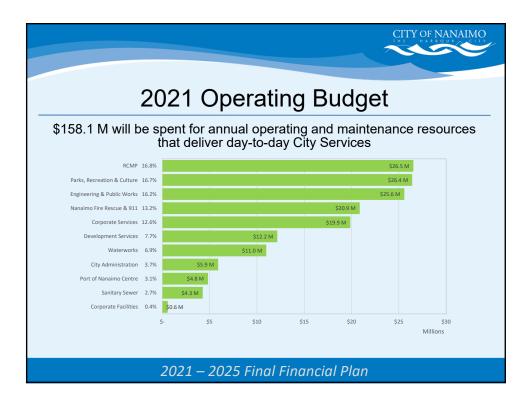
Impact on	а Турі	cal F	lome	;
	2020	2021	\$ Change	% Change
Assessment - Average Home	\$532,355	\$544,227	\$11,872	2.2%
Property Taxes	\$2,226	\$2,289	\$63	2.8%
Municipal User Fees				
Water Fees	594	638	44	7.5%
Sewer Fees	141	146	5	4.0%
Sanitation Fees	171	189	18	10.5%
Total Municipal Taxes & User Fees	\$3,132	\$3,262	\$130	4.2%
ed to nearest dollar				









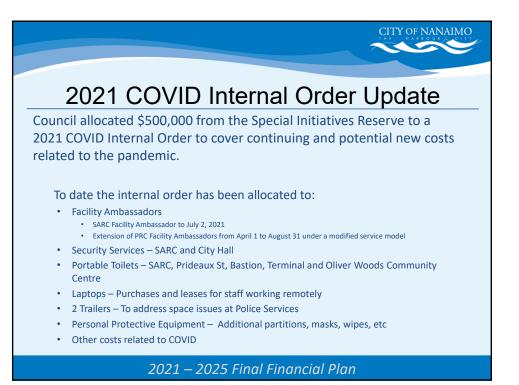





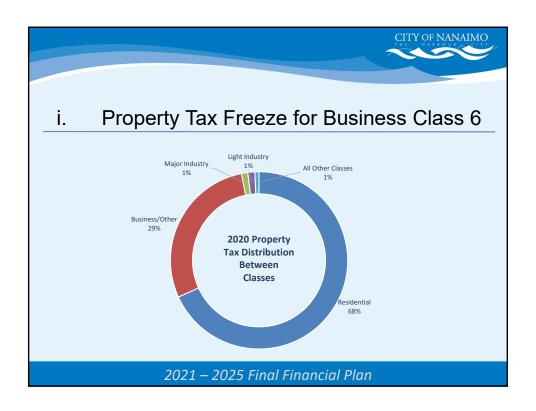
	7		
2021 Changes That Impacted	Prope	erty ⁻	Taxe
Aquatics - Net	22,300	0.02%	
Arenas - Net	(29,000)	-0.03%	
Health & Housing Initiatives			
Add Operating Budget 480,	.000		
Remove Daytime Drop In Centre (100,	.000)		
	380,000	0.33%	
Insurance - Corporate	(29,300)	-0.03%	
Investment Income	(400,000)	-0.35%	
Management Consulting - Intelligent City/Virtual City Hall	60,000	0.05%	
Mayor's Leaders' Table	12,000	0.01%	
Other	(10,400)	-0.01%	
Parking - Net	109,200	0.10%	
RCMP Contract - Fleet Units	70,600	0.06%	
RDN Recreation Sharing Agreement	72,500	0.06%	
Recreation	(10,800)	-0.01%	
Serauxmen Stadium Maintenance - Net	59,100	0.05%	
Special Initiatives Reserve Funding to Reduce Taxes to 3%	355,400	0.31%	
Growth	(836,700)	-0.73%	
1	Fotal (175,100)	-0.15%	
Provisional Property Tax Increase		3.0%	
Net Changes		-0.2%	
Proposed Final Property Tax Increase		2.8%	
unded to nearest hundred dollars			
· · · · · · · · · · · · · · · · · · ·			

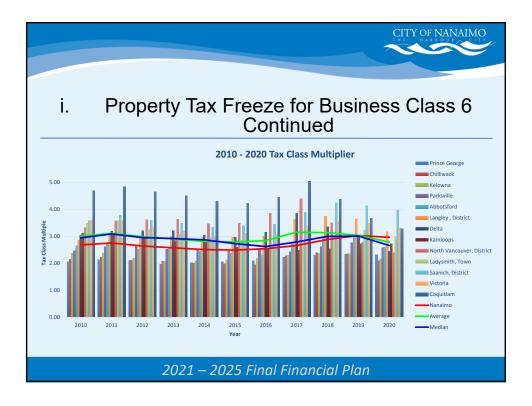
	2021 Other C	hanges	
Fund	ed From 911 Reserve and General Financial Stabil	lity Reserve	
Fire A	Adjustment Plan - Net	718,995	
	net impact to property taxes 2022 - 2025 \$47	·	
Fund	ed From General Asset Management Reserve	Total 718,995	
	imo Fire Rescue - Radio Replacement	58,000	
	Fheatre Chiller	350,799	
		Total 408,799	
Fund	ed From General Capital Reserve		
Civic	Precinct Study	25,000	
		Total 25,000	
	ed From Emission Reduction Reserve		
Port	Theatre Chiller	150,000	
		Total 150,000	
	ed From Facility Development Reserve	255 000	
вера	n Pool Changeroom/Washroom Upgrades	255,000	
Fund	ed From Grants/Private Contributions	Total 255,000	
	native Transportation Education & Marketing	1,600	
FireS		49,380	
	imo Situation Table	30,000	
Serau	ixmen Stadium	150,000	
		Total 230,980	
	2021 – 2025 Final Fin	ancial Plan	

2021 Other Che	
2021 Other Cha	inges
Funded From IT Reserve	50,000
Microsoft 365 Implementation ERP Replacement	60,000
Elle heplacement	Total 110,000
Funded from Parkland Dedication and Parks DCC Reserve	10(000
Property Acquisitions	1,260,044
	Total 1,260,044
Funded From PILT's	
Wesley Street Cleanup	38,100
	Total 38,100
Funded From RCMP Contract Reserve	
RCMP Contract - Fleet Units	250,000
	Total 250,000
Funded From Strategic Infrastructure Reserve	
Downtown Transit Exchange Functional Design	250,000
	Total 250,000
Funded From Special Initiatives Reserve	
Haliburton Sidewalk - Design (\$499k 2022 Construction)	55,000
	Total 55,000
2021 — 2025 Final Financi	ial Plan

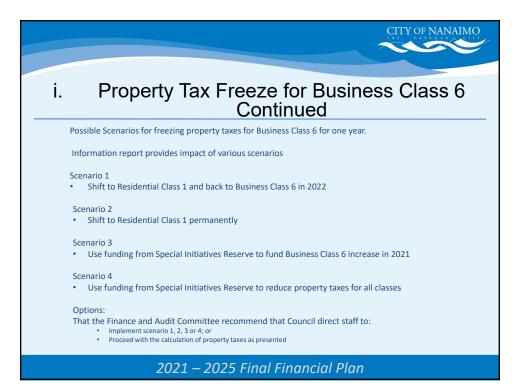









Proper	ty Tax Freez	ze for	Rusi		Class
Порог	Co	ntinu	ed	1000	01000
Residential Class Properties	Provisional	Senario 1	Senario 2	Senario 3	Senario 4
2021	3.0%	4.3%	4.3%	3.0%	2.8%
2021	3.4%	2.2%	3.4%	4.3%	3.4%
2022	3.4%	3.2%	3.2%	3.2%	3.2%
2023	3.2%	3.2%	3.2%	3.2%	3.2%
2024	2.6%	2.6%	2.6%	2.6%	2.8%
*Includes both Asset Management F	eserve and General Taxation increases				
Business Class Properties	Provisional	Senario 1	Senario 2	Senario 3	Senario 4
2021	3.0%	0.0%	0.0%	0.0%	2.8%
2021	3.0%	6.4%	3.4%	4.3%	2.8%
2022	3.4%	3.2%	3.4%	4.3%	3.4%
2023	3.2%	3.2%	3.2%	3.2%	3.2%
2024		5.270	5.270	5.270	0.00
2024 2025	2.6%	2.6%	2.6%	2.6%	2.8%






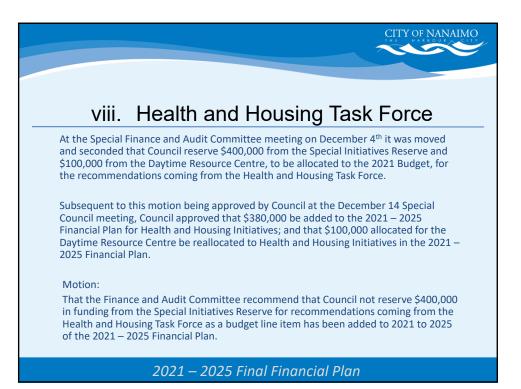












Summary	of Discussion of	Points	-		
		Projected Prope	• •		
Discussion Point	Funding Source	2021	2022		
 i Property Tax Freeze Class 6 ii Records and Information Specialist iii Building Supervisor and Building Official 	General Revenue General Revenue	0.04% 0.11%	0.04%		
 v Online Applications Software v Development Services Review Implementation vi South End Recreation Centre Feasibility Study 	General Revenue and Reserves General Revenue or Reserves Reserves	0 - 0.33% 0 - 0.02%	0.13%		
vii Halliburton Street Sidewalk viii Health And Housing Task Force	Change Funding Source from Special Initiative Removing Reserving of Funds in Special Initiat		/orks Fund		
2021 –	2025 Final Financial Pla	ın			

						Cľ	TY OF NANAIMO
							HARBOUR CITY
		~			_		
	Strategic Ir	ntras	truc	ture	Res	erve	ڊ د
	enalogien	mao	au		1.00	0110	·
		2021	2022	2023	2024	2025	
	Projected Opening Balance	4,025,304	1,051,426	727,664	1,962,691	3,216,244	
tributions	,						
	Interest	37,792	13,244	20,027	38,553	57,356	
	Casino Revenue		1,256,250	1,675,000	1,675,000	1,675,000	
	Fortis Revenue	440,000	440,000	440,000	440,000	440,000	
	Total Annual Contributions	477,792	1,709,494	2,135,027	2,153,553	2,172,356	
hdrawals							
	3 D Nanaimo Sign	10,000					
	Diana Krall Plaza Redevelopment Plan	10,000					
	Downtown Transit Exchange Functional Design	250,000					
	Downtown Way-Finding Signage	91,773					
	EMR Training	72,900	60,000				
	Haliburton St Area WM & PED/CYC	300,000					
	Harewood Centennial Park - Turf Field*	119,250	1,073,256				
	Long Lake Paddling & Rowing Centre: Design	83,739					
	Marie Davidson Bike Park: Design	5,195					
	Nanaimo Art Gallery - Feasibility Study	25,000					
	Ped Transportation Improvements	1,247,168	300,000	300,000	300,000	300,000	
	Property Acquisitions	662,320	600,000	600,000	600,000	600,000	
	Public Engagement	13,500					
	Rotary Centennial Gardens	3,419					
	VIU Bikeways - Albert Street	300,000					
	Waterfront Walkway -#1 Port Drive	257,406					
	Total Withdrawals	3,451,670	2,033,256	900,000	900,000	900,000	
	Projected Closing Balance	1,051,426	727,664	1,962,691	3,216,244	4,488,600	minimum target balance \$320,
grant applicati	on is successful						

				CITY OF NANAI			
			7				
Special Initiat	ives	Res	erve				
Projected Opening Balance	2021 12,195,731	2022 5,700,004	2023 4,043,604	2024 3,606,104	2025 3,405,604		
Withdrawals	12,195,751	5,700,004	4,043,004	3,000,104	5,405,004		
2021 Pandemic Response	500,000						
2021 Projects Reinstated	883,120						
Community Clean Team - Pilot Extension	248,300						
Community Connect Grant - Pilot Extension	147,000						
Community Watercourse Restoration Grant	20,000	20,000					
Corporate Asset Management System	40,500	182,400	237,500	200, 500			
Haliburton Sidewalk	55,000	499,000					
Health & Housing Task Force Recommendations - Reserved	400,000						
Offset Parking Loss	84,000						
Project Engineer	155,000	155,000	200.000				
Property Tax Reduction Property Tax Reduction - Reserved	400,000	800,000	200,000				
SARC: Modifications	400,000 723,092						
SARC. Mountations	100,000						
Start Date Reinstated to January 1 (3 Positions)	217,748						
VICC: Audio Visual Upgrade	1,121,967						
VIU Bikeways - Albert Street	1,000,000						
Total Withdrawals	6,495,727	1,656,400	437,500	200,500	-		
Projected Closing Balance	5,700,004	4,043,604	3,606,104	3,405,604	3,405,604		
Council has allocated up to \$400,000 to reduce prop	erty taxes to	o 3% in 202	1, current F	inal 2021 –	2025		
Financial Plan does not use any of the additional fun	ds						
2021 – 2025 Fir	nal Einc	nncial D	lan				

