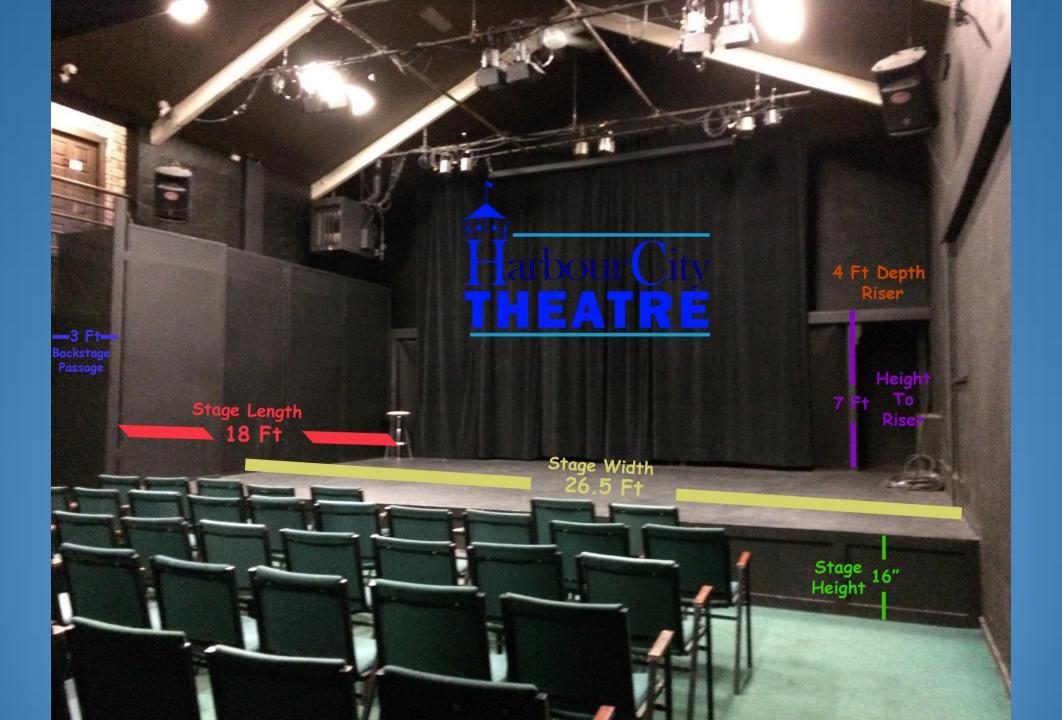


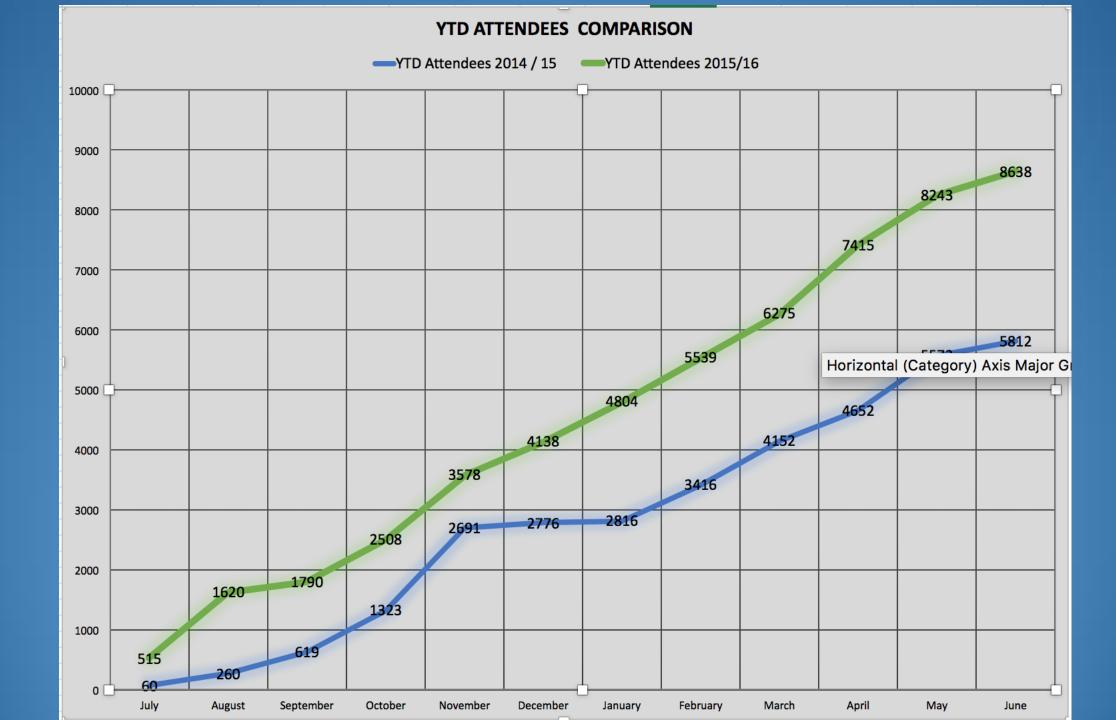
Making Improvements at Harbour City Theatre 2014 - 2016







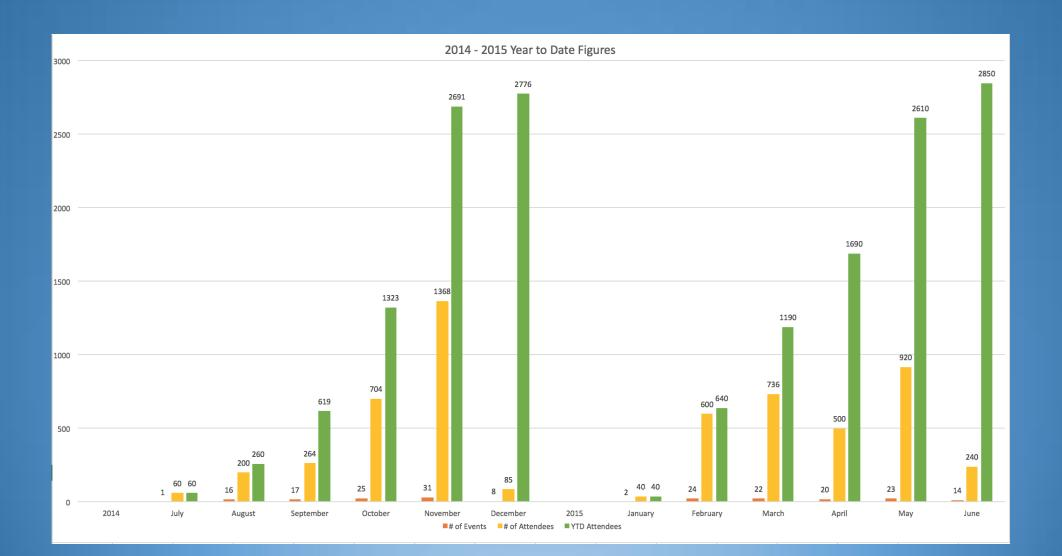
If You Build It, They Will Come To HCT



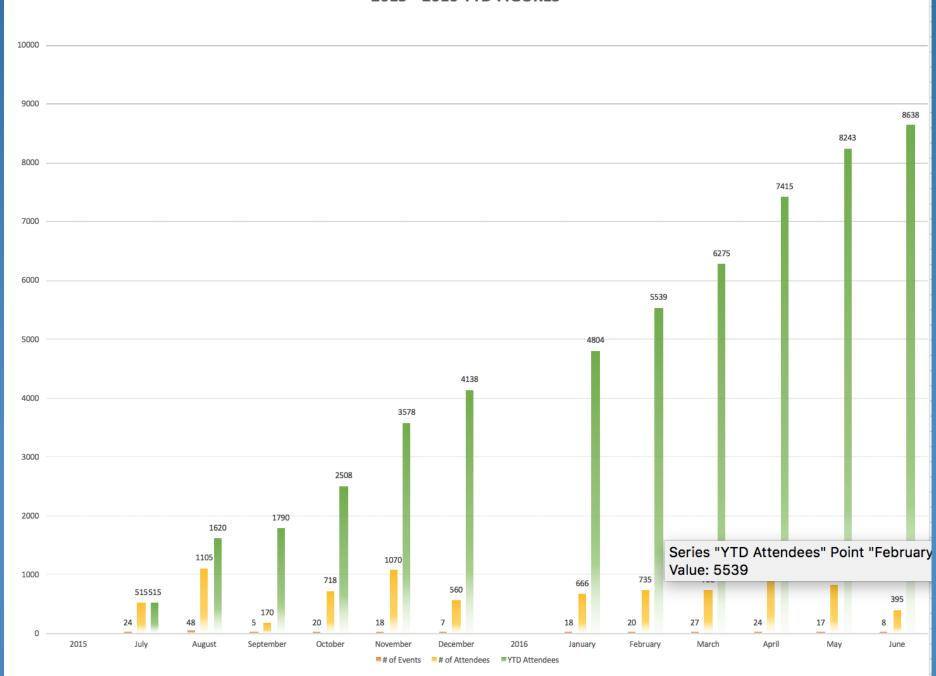
HCT YTD ATTENDEES 2014-2016				
Month	YTD Attendees 2014 / 15	YTD Attendees 2015/16		
July	60	515		
August	260	1620		
September	619	1790		
October	1323	2508		
November	2691	3578		
December	2776	4138		
January	2816	4804		
February	3416	5539		
March	4152	6275		
April	4652	7415		
May	5572	8243		
June	5812	8638		
AVERAGE	474 attendees	720 attendees		
	per month	per month		

HCT DAYS OF USE COMPARISON				
	2014 / 2015	2015 / 2016		
Month	Days Used	Days Used		
July	0	29		
August	0	12		
September	17	20		
October	25	21		
November	30	30		
December	10	13		
January	11	23		
February	22	19		
March	25	30		
April	22	30		
May	29	17		
June	18	9		
Total	209	253		
Percentage	57%	69%		

HCT VOLUNTEER HOURS FOR 2014 - 2016				
Month	HCT Office	Home Hours	Total Hours	
2014			940	
August 1 to Dec 31	600	340	940	
2015			1643	
January	76	40	116	
February	96	40	136	
March	88	40	128	
April	114	50	164	
May	159	60	219	
June	64	40	104	
July	76	30	106	
August	20	20	40	
September	58	40	98	
October	87	55	146	
November	166	59	225	
December	86	75	161	
2016			758	
January	88	40	128	
February	86	45	131	
March	100	50	150	
April	86	53	149	
May	84	35	119	
June	51	30	81	
Total Volunteer Hours	2185	1142	3341	
Per Month Average Hours			145.3	



2015 - 2016 YTD FIGURES



Thank You For Supporting Local, Live Theatre

Tarbour (lity THEATRE